4. Auction

Auction plays the key role in the work flow. This category contains Master:

1. Sale Agreement for Master Update.

Transactions:

- 2. Bid Creation
- 3. Bid Rejection
- 4. Bid Declaration
- 5. Sale Agreement
- 6. Sale Bill

Reports:

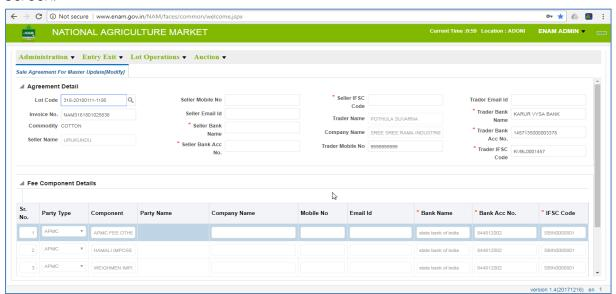
7. Auction Reports

Sale Agreement for Master Update:

Module	Auction
Screen	Sale Agreement for Master Update
Users	Mandi Analyst / DEO
	To verify the SA Components (trader and farmer details)
Purpose	related to payment
Updates	YES

This screen is recent updation. The main use of this screen is to update the Trader / Farmer / CA related bank details. Also need to verify the details of fee components related to invoice.

Screen:





Features:

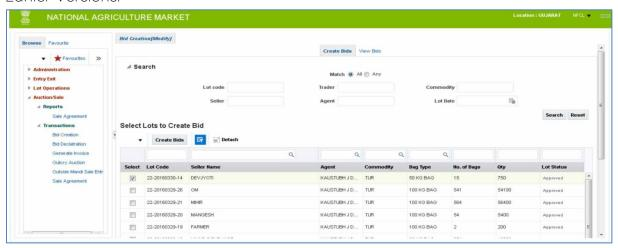
- Can get Invoice related components details which routes through payment.
- Can modify the Farmer / Trader Bank details went wrong earlier.
- Can verify the Fee components involved in the Invoice.

Bid Creation:

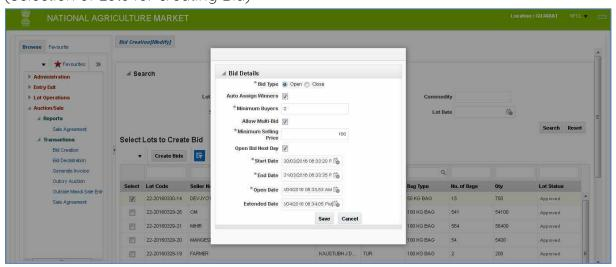
Module	Auction
Screen	Bid Creation
Users	Bid Manager
Purpose	To Create bids for Trading
Updates	YES

This is considered as the core step of the work flow. Once lots are approved for trade then all approved lots will be visible in Bid creation screen. Unless lots are approved they would not be available in this screen.

Earlier Versions:



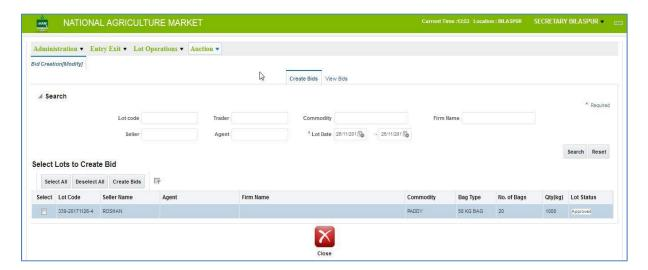
(Selection of Lots for creating Bid)



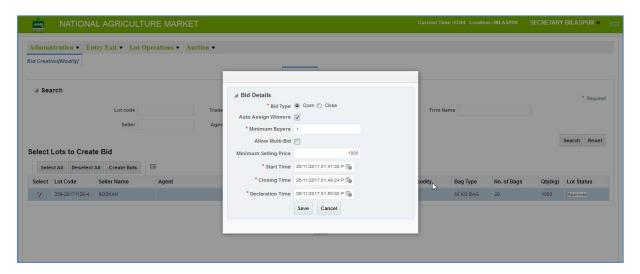


(Bid Timing Declaration)

Current Version: Bid Selection



Bid Timing Declaration:



Current Enhancements:

- From and to date selection for Lots is available.
- Lots can be filtered based on Firm Name also.
- Open Bid Next day option is removed.
- 24 Hrs format for bid creation is removed.
- Extended Date option is removed.
- Provision to enter MSP Value.

Bid Declaration:

Bid declaration is the process occurs only after trader completes Bidding process.

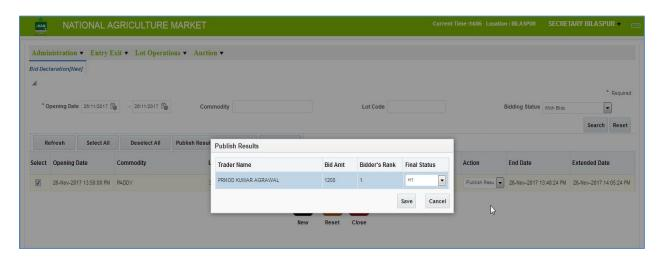
Module	Auction
Screen	Bid Declaration
Users	Bid Manager
Purpose	To declare the bids after Trading
Updates	YES

Based on the traders bid end timing, declaration will be happened. We can select all the lots and declare the bid.

Current Versions:



Screen: 2





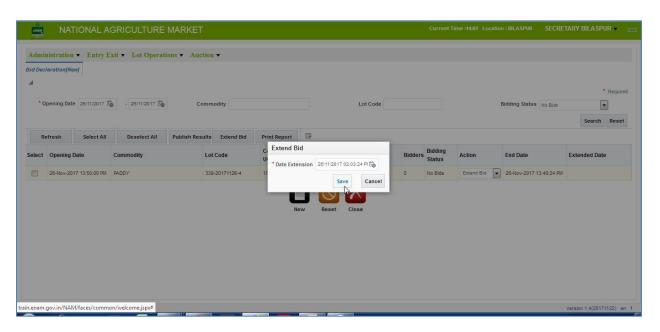
Bid manager can have this module provision. He can select all the lots and click on publish result. Here have 3 other individual options likes

- Publish Results
- Extend Bid
- Exit Bid

Publish Results can also be done by selecting each lot from row level also. Similarly we can extend the bid if all the traders are not participated in the auction or even in the case of time elapsed.

This process is also called as Winner Announcement.

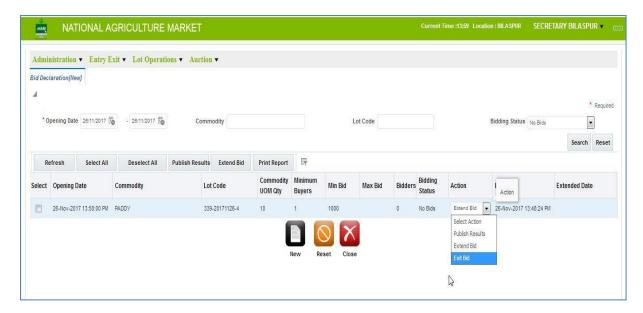
Screen: Bid Extension



Bid Extension is possible only when earlier given bid time is elapsed. Till that time lots will be in Trader portal.

Exit Bid

If farmer is not satisfied with the price of the commodity, with his willingness we can exit the bid. Also if trader feels that commodity quality is missing then also bids can be Exit. These kinds of exit bids are considered as Goods Return.



If lot is Exit, it implies that lot does not come in to the loop again.

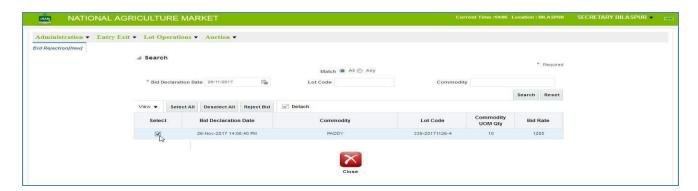
Bid Rejection:

Module	Auction			
Screen	Bid Rejection			
Users	Bid Manager			
Purpose	To reject the bids after Trading			
Updates	YES			

Bid Rejection is the process where we will reject the bid due to some unsatisfied and technical reasons of both the parties.

If Bid is rejected again it will fall in to Approve for trade screen. If required, we can approve it again and make it to follow in the series.

Screen:



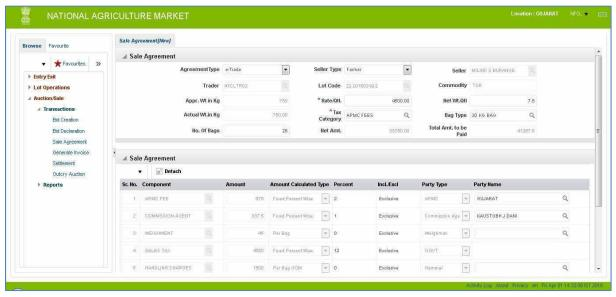
We can select lot based on date and commodity filter and can click on reject bid.

Sale Agreement:

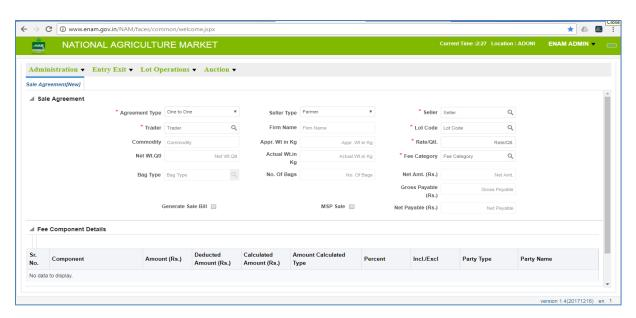
Module	Auction
Screen	Sale Agreement
Users	Bid Manager / DEO / Mandi Analyst
Purpose	To generate Sale Agreement as per the bid rate
Updates	YES

After bid is declared and winner is announced, need to generate Sale Agreement.

Earlier Version:



Current Version:





For generation Sale Agreement there are few important things to be noticed.

- Farmer / Trader / CA details verification.
- Selection of Agreement Type. (One to One / eTrade)
- Selection of Fee Category as per the traded commodity
- Selection of Bag type and Weighment

Current Enhancements:

- If the agreement type is One to One, there is a provision to mark MSP Sale.
- We can directly generate SB by checking the Check Box in this screen.
- Sale Agreement generation frequency has been reduced to 5 days.
 5-day gap commences from Bid winner date

Sale Agreement report can be taken print and given to Farmer / Trader.

Sample Sale Agreement: Sale Bill

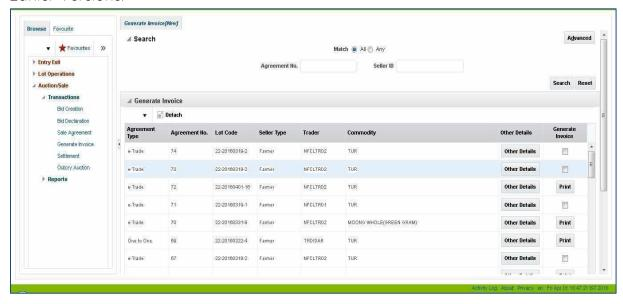
		NATIONAL AG K	ODERMA		Т			₩		
Comment of this		SALE	AGREEN	MENT			-	ж.		
Agreement No	2017033531160	Agreement D	ate 20/03/20	17 13.06.45						
Trade Type	eTrade			Trader Name Vinay Prasad - Jaysaibaba Fruit Co			ompany			
Commission Agent										
				Trader Licen	ise No 411					
				Seller Name	Suresh M	Iahto				
Commission Agent Licens	e No			Seller Addres	s Koderma					
Commodity	LOT Code	Bag Ty	ype No of Bags Rate Weight in Quintal		uintal	Total Amount				
Cabbage	353-20170320-3	50 KG BAG		5	540.00	2.4000			1296.00	
Commodity Pric	e 12	196.00		Commodit	y Price			1296.00)	
		Amt After Deduction		Component & Per (%)			% TI	os Amt	Amt Afte Deduction	
	•		APMC FI	EE OTHERS		(+) 0.00		0.00	0.0	
Compos	nent Total (Inclusive)	0.00			Component To	otal (Exclusive)		0.00	0.0	
Net Amount Paya	ble to Seller : 1296.00				Total Amount	Payable by 1	[rader:	: 1296	.00	
Seller Signature CA S										

Sale Bill:

Module	Auction
Screen	Sale Bill
Users	Bid Manager / DEO / Mandi Analyst
Purpose	To generate Sale Bill as per the bid rate
Updates	YES

Sale bill is also called as Invoice. This can be generated by selecting specific data and by checking the Check box named as Print Invoice.

Earlier Versions:



Current Version:

